

designer home range

Contents

SINGLE STOREY	10M+ FRONTAGE
Arlow 19	Page 7
Edgewood 20	Page 8
Frankie 15	Page 4
Peninsula 17	Page 6
Radisson 22	Page 9
Ramada 15	Page 5
10m Facade options	Page 10-11

SINGLE STOREY	12.5M+ FRONTAGE
Boston 19	Page 19
Eclipse 19	Page 20
Fairmont 16	Page 14
Fairmont 17	Page 17
Flynn 19	Page 21
Hunter 18	Page 18
Jackson 17	Page 16
Luxor 19	Page 22
Matrix 19	Page 23
Tierra 16	Page 15

SINGLE STOREY	12.5M+ FRONTAGE
Adelphi 28	Page 40
Ashton 21	Page 27
Cameron 19	Page 26
Carter 22	Page 29
Concorde 21	Page 28
Concorde 23	Page 34
Connor 22	Page 30
Conrad 23	Page 33
Crowne 24	Page 37
Hudson 19	Page 24
Montage 26	Page 39
Preston 23	Page 35
Regent 19	Page 25
Solace 24	Page 38
Summit 22	Page 32
Summit 24	Page 36
Westin 22	Page 31
12.5m Facade options	Page 41-43

SINGLE STOREY	14/15M+ FRONTAGE
Beacon 25	Page 50
Beacon 29	Page 52
Eli 22	Page 46
Sheraton 23	Page 47
The Palms 26	Page 51
Wyndham 24	Page 49
Wynn 23	Page 48
15m Facade options	Page 56-57

SINGLE STOREY	20M+ FRONTAGE
Jasper 19	Page 58
Lachlan 19	Page 59

SINGLE STOREY	DUAL LIVING
Campbell 25	Page 64
Hayden 23	Page 63
Jordan 27	Page 65
Luca 19	Page 62

IMPORTANT NOTICE: Standard inclusions are effective as of 1st June 2020. The Ultra Group reserves the right to alter specifications, model numbers, suppliers, promotions and pricing without notice. Images shown are to be used as a guide only and may contain upgrades. For detailed home pricing, including details about our standard inclusions, please talk to one of our New Home Sales Consultants.



10m+ Frontage

SINGLE STOREY

SINGLE STOREY

Frankie 15



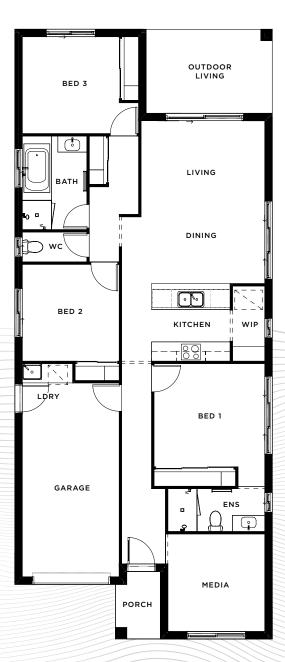
Overall Sizes

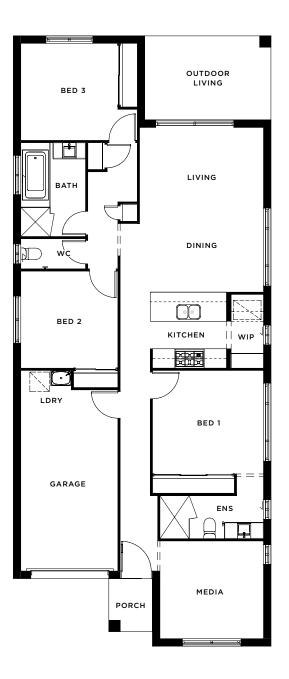
Squares	15.61 sq
Overall size	145.10m²
House length	18.86m
House width	7.96m
Min. lot width	10m
Min. lot depth	25m

Room Sizes

Garage	6.0m x 3.0m
Bed 1	3.2m x 3.43m
Bed 2	3.0m x 3.0m
Bed 3	3.0m x 3.0m
Media	3.02m x 3.0m
Living	3.04m x 3.83m
Dining	2.0m x 3.83m
Outdoor Living	2.6m x 3.9m

A compact design that packs a punch. The Frankie 15 offers all the modern conveniences in a well-designed plan.





Fall in love with your cute Ramada 15 home from the moment you walk in the front door.

10m+ Frontage SINGLE STOREY

Ramada 15

Overall Sizes

Squares	15.04 sq
Overall size	139.77m²
House length	18.7m
House width	8.5m
Min. lot width	10m
Min. lot depth	25m

Garage	5.6m x 3.0m
Bed 1	3.2m x 3.16m
Bed 2	3.0m x 3.0m
Bed 3	3.0m x 3.0m
Living	3.0m x 4.26m
Dining	3.0m x 4.26m
Outdoor Living	3.27m x 3.0m

SINGLE STOREY

Peninsula 17



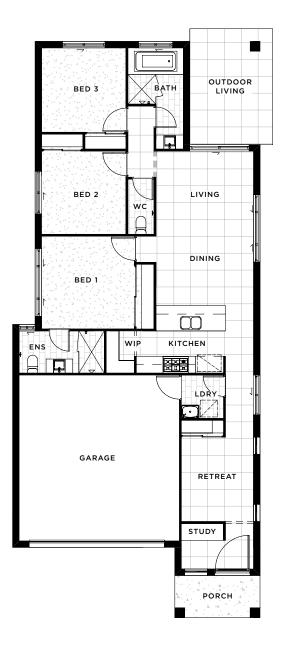
Overall Sizes

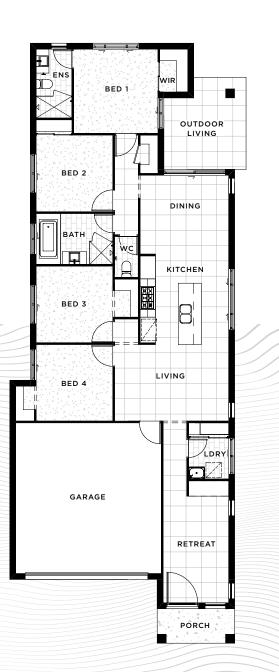
Squares	17.29 sq
Overall size	160.69m²
House length	20.95m
House width	8.8m
Min. lot width	10m
Min. lot depth	25m

Room Sizes

Garage	5.9m x 5.7m
Bed 1	3.3m x 3.3m
Bed 2	2.96m x 3.0m
Bed 3	3.0m x 3.0m
Living	3.3m x 3.47m
Dining	2.5m x 3.47m
Retreat	3.0m x 2.57m
Study	1.62m x 2.57m
Outdoor Living	4.12m x 2.95m

The Peninsula 17, a floor plan that delivers unbeatable value that cannot be overlooked.





Enjoy all the modern conveniences of the Arlow 19, where the home design doesn't compromise size or quality.

10m+ Frontage SINGLE STOREY

Arlow 19

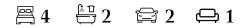
Overall Sizes

Squares	19.49 sq
Overall size	181.08m²
House length	23.5m
House width	8.8m
Min. lot width	10m
Min. lot depth	28m

Garage	5.9m x 5.7m
Bed 1	3.3m x 3.3m
Bed 2	3.0m x 3.0m
Bed 3	3.0m x 3.0m
Bed 4	3.0m x 3.0m
Living	3.09m x 3.47m
Dining	3.0m x 4.47m
Retreat	4.18m x 2.57m
Study	1.62m x 2.57m
Outdoor Living	3.6m x 3.22m

SINGLE STOREY

Edgewood 20



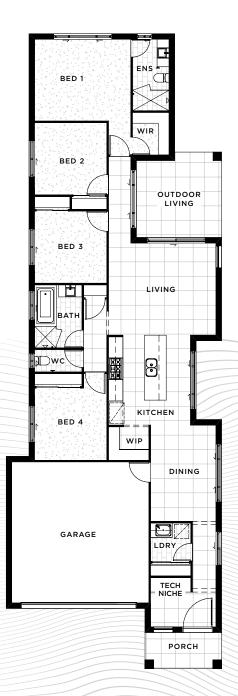
Overall Sizes

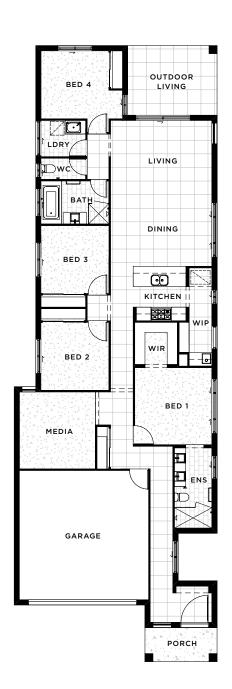
Squares	20.67 sq
Overall size	192.00m²
House length	26.39m
House width	8.95m
Min. lot width	10m
Min. lot depth	32m

Room Sizes

Garage	5.86m x 5.7m
Bed 1	3.4m x 4.0m
Bed 2	3.0m x 3.0m
Bed 3	3.0m x 3.0m
Bed 4	3.0m x 3.0m
Living	3.83m x 4.47m
Dining	4.0m x 2.72m
Study	1.45m x 2.72m
Outdoor Living	3.2m x 3.54m

Welcome to sub-tropical living, where the Edgewood 20 truly invites the outside indoors.





Just when you thought you could not achieve a large family home on a narrow 10m allotment, the Radisson 22 comes along to take your breath away.

10m+ Frontage SINGLE STOREY

Radisson 22



Overall Sizes

Squares	22.70 sq
Overall size	210.93m²
House length	27.18m
House width	8.95m
Min. lot width	10m
Min. lot depth	35m

Garage	5.7m x 5.7m
Bed 1	3.4m x 3.4m
Bed 2	3.0m x 3.0m
Bed 3	3.0m x 3.0m
Bed 4	3.0m x 3.0m
Living	3.44m x 4.47m
Dining	3.0m x 4.47m
Media	3.4m x 3.35m
Outdoor Living	3.07m x 3.94m

10m+ Facade options














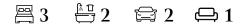
SINGLE STOREY

2021 COLLECT

12.5m+ Frontage

SINGLE STOREY

Fairmont 16

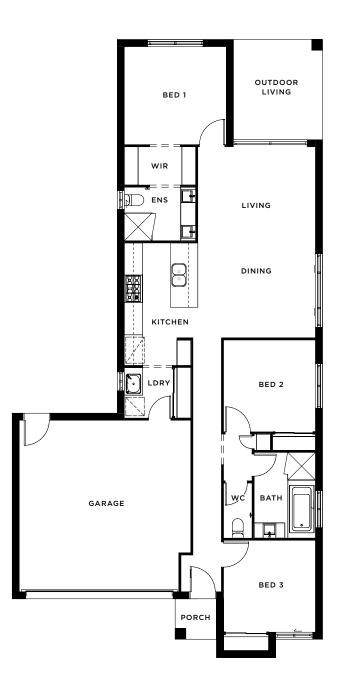


Overall Sizes

Squares	15.96 sq
Overall size	148.36m²
House length	16.73m
House width	10.84m
Min. lot width	12.5m
Min. lot depth	25m

Garage	5.7m x 5.8m
Bed 1	3.59m x 3.4m
Bed 2	3.0m x 2.94m
Bed 3	2.8m x 2.77m
Living	3.0m x 4.08m
Dining	2.07m x 4.08m
Outdoor Living	2.26m x 4.15m





Imagine clever, functional spaces coupled with sleek style. Welcome to the Tierra 16.

12.5m+ Frontage

SINGLE STOREY

Tierra 16

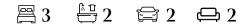
Overall Sizes

Squares	16.21 sq
Overall size	150.62m²
House length	20.15m
House width	10.15m
Min. lot width	12m
Min. lot depth	25m

Garage	5.6m x 5.6m
Bed 1	3.2m x 3.33m
Bed 2	3.0m x 3.0m
Bed 3	3.0m x 3.0m
Living	3.24m x 3.84m
Dining	3.0m x 3.84m
Outdoor Living	3.27m x 2.91m

SINGLE STOREY

Jackson 17



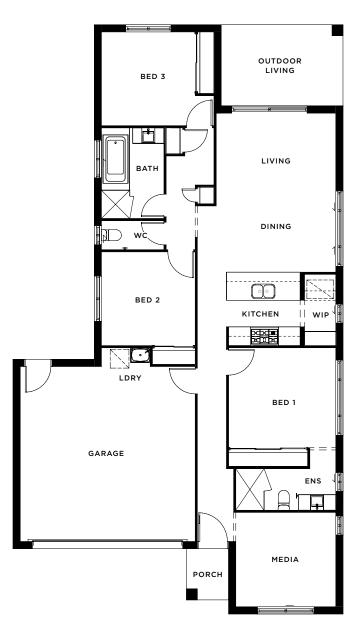
Overall Sizes

Squares	17.12 sq
Overall size	159.10m²
House length	18.85m
House width	10.6m
Min. lot width	12m
Min. lot depth	25m

Room Sizes

Garage	5.6m x 5.6m
Bed 1	3.2m x 3.43m
Bed 2	3.0m x 3.0m
Bed 3	3.0m x 3.0m
Media	3.02m x 3.2m
Living	2.5m x 3.83m
Dining	2.59m x 3.83m
Outdoor Living	2.6m x 3.9m

Finally, the search for a three bedroom home with two living areas and a spacious galley kitchen has been found in the Jackson17.



12.5m+ Frontage SINGLE STOREY

Fairmont 17



Overall Sizes

Squares	16.67 sq
Overall size	154.88m²
House length	16.83m
House width	10.84m
Min. lot width	12.5m
Min. lot depth	25m

Room Sizes

Garage	5.7m x 5.8m
Bed 1	3.3m x 3.0m
Bed 2	3.0m x 2.94m
Bed 3	2.8m x 2.77m
Media	2.59m x 3.55m
Living	3.0m x 3.7m
Dining	2.17m x 3.7m
Outdoor Living	2.26m x 4.0m



Whatever your mood, you will love to come home to the Fairmont 17 which boasts an abundance of indoor and outdoor living spaces.

SINGLE STOREY

Hunter 18



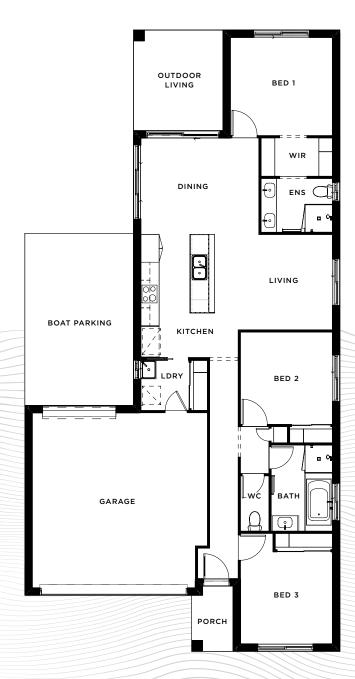
Overall Sizes

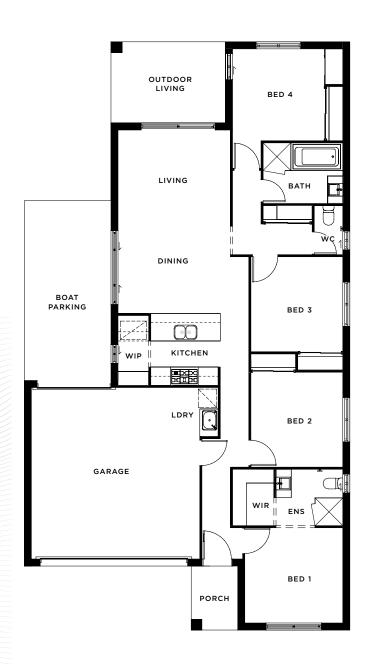
Squares	18.55 sq
Overall size	172.38m²
House length	20.18m
House width	10.23m
Min. lot width	12.5m
Min. lot depth	28m

Room Sizes

Garage	5.7m x 5.7m
Bed 1	3.2m x 3.33m
Bed 2	3.0m x 3.0m
Bed 3	3.0m x 3.0m
Living	3.24m x 3.84m
Dining	3.0m x 3.84m
Outdoor Living	3.27m x 2.91m

With space to park your boat, the Hunter 18 is designed to give you the lifestyle you deserve.





An intuitive design that melts your heart with your utmost desires. Why compromise, when the Neptune Grande Max 19 delivers your requests without compromise.

12.5m+ Frontage

SINGLE STOREY

Boston 19

□ 4 □ 2 □ 2 □ 2 □ 2

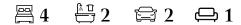
Overall Sizes

Squares	19.15 sq
Overall size	180.0m²
House length	19.20m
House width	10.65m
Min. lot width	12.5m
Min. lot depth	25m

Garage	5.6m x 5.6m
Boat Parking	5.9m x 2.8m
Bed 1	3.11m x 3.2m
Bed 2	3.1m x 3.0m
Bed 3	3.1m x 3.0m
Bed 4	3.0m x 3.0m
Living	3.0m x 3.67m
Dining	2.99m x 4.27m
Outdoor Living	2.65m x 3.74m

SINGLE STOREY

Eclipse 19



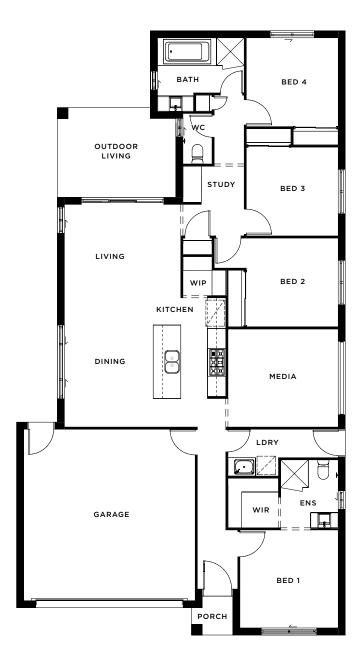
Overall Sizes

Squares	19.58 sq
Overall size	181.98m²
House length	19.7m
House width	10.75m
Min. lot width	12.5m
Min. lot depth	28m

Room Sizes

Garage	5.6m x 5.6m
Bed 1	3.2m x 3.21m
Bed 2	2.9m x 3.0m
Bed 3	2.9m x 3.0m
Bed 4	2.9m x 3.0m
Media	3.2m x 3.6m
Living	4.0m x 3.8m
Dining	3.27m x 2.9m
Outdoor Living	2.93m x 3.87m

When you realise all of your boxes have been ticked in one single floor plan.
The Eclipse 19 delivers a new level of modern living.





Imagine functional spaces coupled with sleek style.
Meet the Flynn 19.

12.5m+ Frontage

SINGLE STOREY

Flynn 19

Overall Sizes

Squares	19.00 sq
Overall size	176.50m²
House length	20.075m
House width	10.63m
Min. lot width	12m
Min. lot depth	28m

Garage	5.7m x 5.7m
Bed 1	4.195m x 3.4m
Bed 2	3.0m x 2.8m
Bed 3	3.0m x 3.0m
Bed 4	3.2m x 2.81m
Living	3.5m x 4.4m
Dining	2.5m x 4.4m
Outdoor Living	2.5m x 4.59m

SINGLE STOREY

Luxor 19



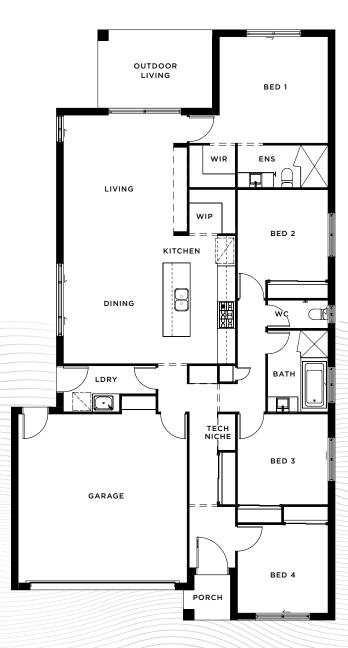
Overall Sizes

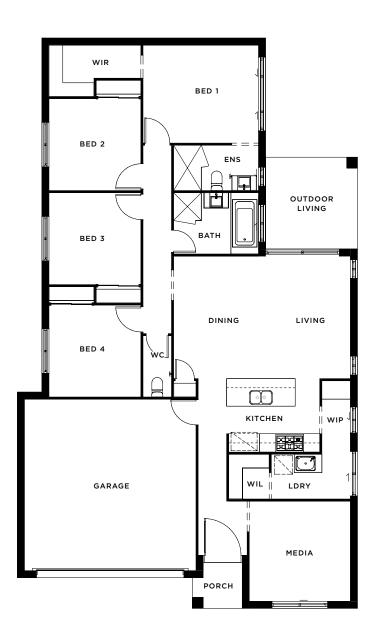
Squares	19.58 sq
Overall size	181.93m²
House length	19.5m
House width	10.75m
Min. lot width	12.5m
Min. lot depth	

Room Sizes

Garage	5.6m x 5.6m
Bed 1	3.0m x 3.6m
Bed 2	3.0m x 3.0m
Bed 3	3.0m x 3.0m
Bed 4	2.93m x 3.0m
Living	4.24m x 4.1m
Dining	4.0m x 3.3m
Outdoor Living	2.6m x 3.8m

Enjoy all the modern conveniences of the Luxor 19, a cleverly designed home where you do not have to compromise on size or quality.





The Matrix 19 showcases a home where wonderful memories will be made. With multiple living areas, why would you choose anything else?

12.5m+ Frontage

SINGLE STOREY

Matrix 19

≅ 4 **≅** 2 **≅** 2 **⇔** 2

Overall Sizes

Squares	19.371 sq
Overall size	180.04m²
House length	18.6m
House width	11.1m
Min. lot width	12.5m
Min. lot depth	25m

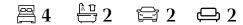
Garage	5.6m x 5.6m
Bed 1	3.2m x 3.77m
Bed 2	3.0m x 3.0m
Bed 3	3.0m x 3.0m
Bed 4	3.0m x 3.0m
Media	3.27m x 3.3m
Living	4.0m x 3.27m
Dining	4.0m x 2.5m
Outdoor Living	3.0m x 3.0m

2021 COLLECTION PA

12.5m+ Frontage

SINGLE STOREY

Hudson 19



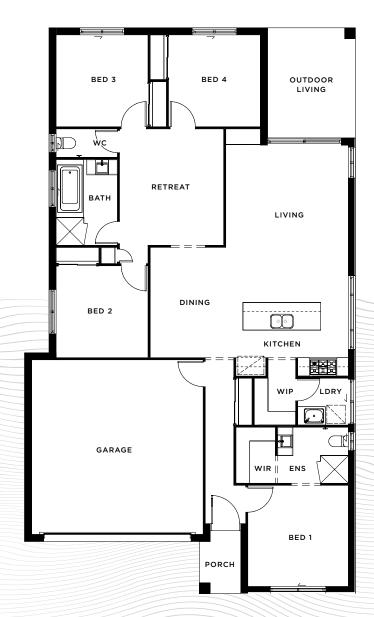
Overall Sizes

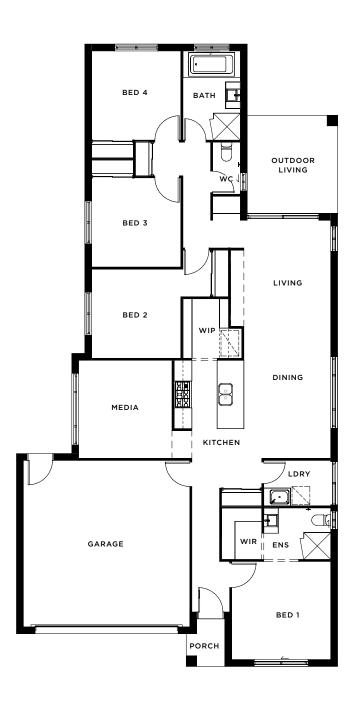
Squares	19.58 sq
Overall size	181.93m²
House length	18.4m
House width	10.8m
Min. lot width	12.5m
Min. lot depth	25m

Room Sizes

Garage	5.7m x 5.6m
Bed 1	3.3m x 3.28m
Bed 2	3.0m x 3.0m
Bed 3	3.0m x 3.0m
Bed 4	3.0m x 3.0m
Living	5.1m x 4.0m
Dining	3.6m x 3.03m
Retreat	3.8m x 3.4m
Outdoor Living	3.6m x 2.87m

The Ramada 19 redefines what's possible in a 19 square home – you have so many living zones, you would think this home is much larger than it actually is.





No matter your mood, you will fall in love with the Regent 19 every day.

12.5m+ Frontage

SINGLE STOREY

Regent 19

Overall Sizes

Squares	19.61 sq
Overall size	182.24m²
House length	20.9m
House width	10.8m
Min. lot width	12.5m
Min. lot depth	28m

Garage	5.6m x 5.6m
Bed 1	3.3m x 3.33m
Bed 2	3.0m x 3.0m
Bed 3	3.0m x 3.0m
Bed 4	3.0m x 3.0m
Living	5.01m x 3.37m
Dining	3.0m x 2.92m
Media	3.3m x 3.14m
Outdoor Living	3.3m x 3.04m

SINGLE STOREY

Cameron 19











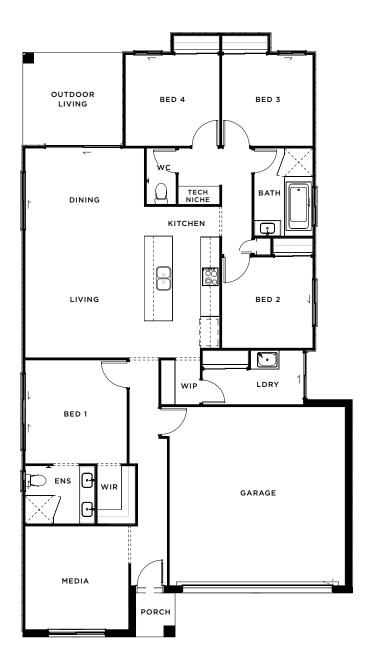
Overall Sizes

Squares	18.91 sq
Overall size	175.72m²
House length	22.0m
House width	10.5m
Min. lot width	12.5m
Min. lot depth	25m

Room Sizes

Garage	5.6m x 5.7m
Bed 1	3.3m x 3.25m
Bed 2	2.9m x 2.9m
Bed 3	2.9m x 2.91m
Bed 4	3.0m x 2.91m
Media	3.3m x 3.3m
Living	3.8m x 3.3m
Dining	3.8m x 3.4m
Outdoor Living	3.0m x 3.2m

Welcome to the Cameron 19, a home design that offers everything you need in a compact 19 square size. Featuring four bedrooms, two separate living spaces and a tech niche, this home has all of the modern conveniences every family needs.





Enjoy the lifestyle you always wanted with the Ashton 21. This amazing design allows for an additional recreational parking bay as well as a long flowing indoor and outdoor space.

12.5m+ Frontage

SINGLE STOREY

Ashton 21

Overall Sizes

Squares	21.80 sq
Overall size	202.60m²
House length	22.21m
House width	10.83m
Min. lot width	12.5m
Min. lot depth	28m

Garage	5.7m x 5.7m
Bed 1	3.11m x 3.2m
Bed 2	3.1m x 3.0m
Bed 3	3.1m x 3.0m
Bed 4	3.0m x 3.0m
Media	3.5m x 3.0m
Living	3.65m x 3.67m
Dining	3.0m x 4.27m
Outdoor Living	3.2m x 3.74m

SINGLE STOREY

Concorde 21











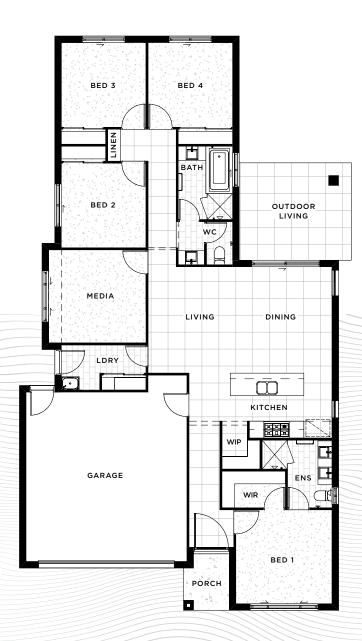
Overall Sizes

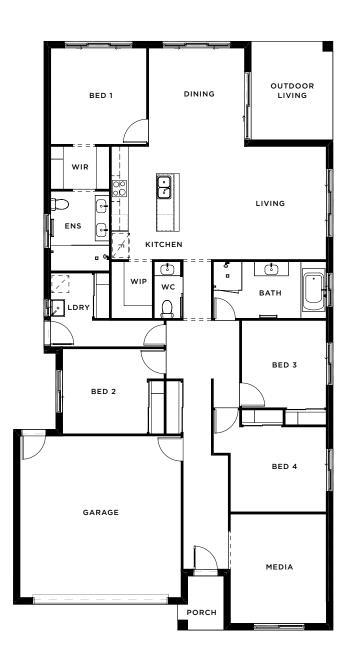
Squares	20.74 sq
Overall size	192.69m²
House length	20.34m
House width	11.3m
Min. lot width	12.5m
Min. lot depth	28m

Room Sizes

Garage	6.0m x 5.9m
Bed 1	3.3m x 3.4m
Bed 2	3.0m x 3.0m
Bed 3	3.0m x 3.0m
Bed 4	3.0m x 3.0m
Media	3.3m x 3.4m
Living	4.02m x 3.7m
Dining	2.5m x 3.7m
Outdoor Living	3.4m x 3.9m

The Concorde 21 showcases a home where wonderful memories will be cherished. With abundant open living spaces, why would you choose anything else?





Everything you ever wanted in a home design to give you the lifestyle you deserve. Welcome to the Carter 22.

12.5m+ Frontage

SINGLE STOREY

Carter 22

≅ 4 **≅** 2 **≅** 2 **⇔** 2


Overall Sizes

Squares	22.93 sq
Overall size	213.10m²
House length	20.74m
House width	11.3m
Min. lot width	12.5m
Min. lot depth	28m

Garage	5.7m x 5.7m
Bed 1	3.4m x 3.4m
Bed 2	3.0m x 3.0m
Bed 3	3.08m x 3.0m
Bed 4	3.0m x 3.4m
Media	3.86m x 3.4m
Living	4.0m x 5.07m
Dining	3.5m x 3.4m
Outdoor Living	3.47m x 3.23m

SINGLE STOREY

Connor 22



Overall Sizes

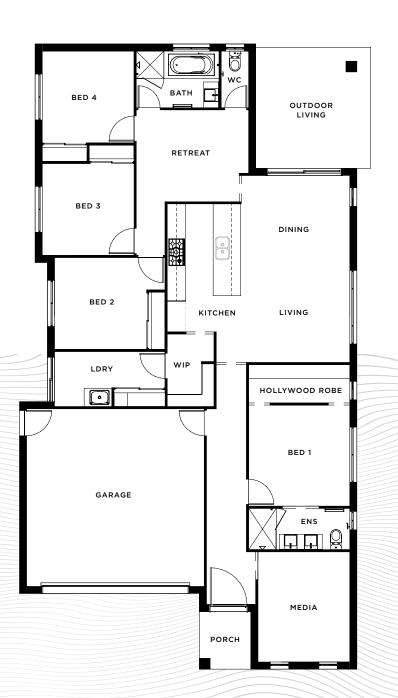
Squares	22.07 sq
Overall size	205.10m²
House length	21.73m
House width	10.8m
Min. lot width	12m
Min. lot depth	

Room Sizes

Garage	5.8m x 5.7m
Bed 1	3.87m x 3.1m
Bed 2	3.0m x 3.0m
Bed 3	3.07m x 3.0m
Bed 4	3.0m x 3.0m
Media	3.6m x 3.6m
Living	3.0m x 5.15m
Dining	2.5m x 5.15m
Outdoor Living	3.0m x 5.24m

Welcome to the Connor 22 featuring a media room and desirable large open plan living and dining area flowing out to your outdoor alfresco. Lifestyle living at its best!





Designed superbly to accommodate a 12.5m wide block, the Westin 22 offers everything that is needed in today's modern home.

12.5m+ Frontage

SINGLE STOREY

Westin 22

Overall Sizes

Squares	21.94 sq
Overall size	203.85m²
House length	20.4m
House width	11.0m
Min. lot width	12.5m
Min. lot depth	27.5m

5.8m x 5.8m
3.3m x 3.3m
3.0m x 3.0m
3.0m x 3.0m
3.0m x 3.0m
3.56m x 3.05m
3.56m x 3.05m
3.0m x 3.6m
3.3m x 3.5m

SINGLE STOREY

Summit 22











Overall Sizes

Squares	22.64 sq
Overall size	210.35m²
House length	20.5m
House width	11.27m
Min. lot width	12.5m
Min. lot depth	28m

Room Sizes

Garage	5.8m x 5.8m
Bed 1	3.4m x 3.8m
Bed 2	3.0m x 3.2m
Bed 3	3.0m x 3.18m
Bed 4	3.0m x 3.0m
Living	3.4m x 3.51m
Dining	3.4m x 2.5m
Media	3.2m x 3.8m
Outdoor Living	2.4m x 6.21m

Inspired for the most seasoned of entertainers, the Summit 22 allows for year round entertaining with an inviting and free-flowing layout.







This single storey design gets its name from the level of luxury it affords. No matter your mood, you will fall in love with the Conrad 23 every day.

12.5m+ Frontage

SINGLE STOREY

Conrad 23

Overall Sizes

Squares	23.15 sq
Overall size	215.10m²
House length	22.27m
House width	11.27m
Min. lot width	12.5m
Min. lot depth	30m

Garage	5.8m x 5.8m
Bed 1	3.5m x 3.99m
Bed 2	3.0m x 3.2m
Bed 3	3.0m x 3.2m
Bed 4	3.0m x 3.2m
Media	3.5m x 3.4m
Living	3.5m x 4.94m
Dining	3.0m x 4.94m
Outdoor Living	3.0m x 5.4m

2021 COLLECTION PAGE

12.5m+ Frontage

SINGLE STOREY

Concorde 23



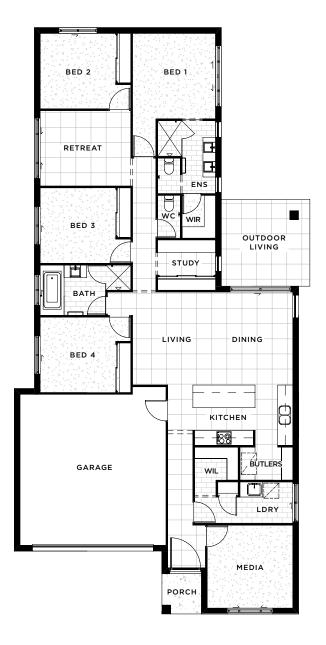
Overall Sizes

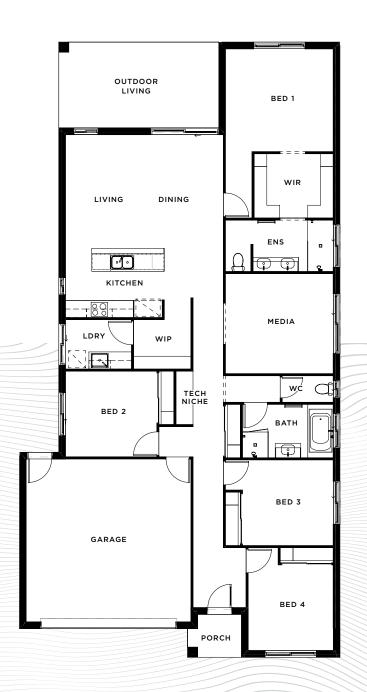
Squares	23.43 sq
Overall Size	217.73m²
House length	23.31m
House width	11.3m
Min. lot width	12.5m
Min. lot depth	30m

Room Sizes

Garage	6.0m x 5.8m
Bed 1	3.4m x 3.3m
Bed 2	3.0m x 3.0m
Bed 3	3.0m x 3.0m
Bed 4	3.0m x 3.0m
Media	3.3m x 3.4m
Living	3.7m x 3.9m
Dining	3.7m x 2.5m
Outdoor Living	3.4m x 3.5m
Retreat	3.6m x 3.0m
Study	1.4m x 2.3m

The perfect plan for keeping a close eye on the children, but still being able to retreat to your own resort style master suite – the Concorde 23 is every parents answer.





Fall in love with resort style living. When combining your indoor and outdoor spaces is important to you, we bring you the Preston 23.

12.5m+ Frontage

SINGLE STOREY

Preston 23

Overall Sizes

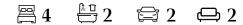
Squares	23.32 sq
Overall size	216.7m ²
House length	21.5m
House width	11.27m
Min. lot width	12.5m
Min. lot depth	30m

Garage	5.7m x 5.8m
Bed 1	3.6m x 3.8m
Bed 2	3.0m x 3.22m
Bed 3	3.0m x 3.2m
Bed 4	3.0m x 3.0m
Media	3.5m x 3.8m
Living	3.9m x 3.56m
Dining	3.9m x 2.0m
Outdoor Living	3.0m x 5.63m

12.5m+ Frontage

SINGLE STOREY

Summit 24



Overall Sizes

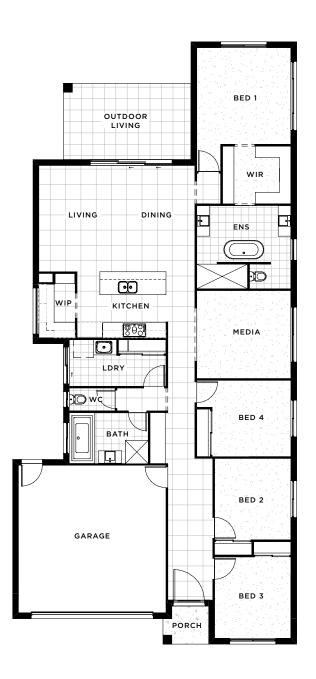
Squares	23.69 sq
Overall size	220.10m²
House length	22.05m
House width	11.17m
Min. lot width	12.5m
Min. lot depth	30m

Room Sizes

Garage	5.8m x 5.8m
Bed 1	3.8m x 3.7m
Bed 2	3.2m x 3.1m
Bed 3	3.2m x 3.0m
Bed 4	3.0m x 3.2m
Living	4.28m x 3.64m
Dining	4.28m x 2.5m
Media	3.6m x 3.7m
Outdoor Living	3.0m x 6.21m

Designed for modern outdoor living, move into the Summit 24 for year round enjoyment.





When you realise all of your dreams have been showcased on a floor plan that is so carefully arranged. The Crowne 24 has delivered a new level of modern living.



12.5m+ Frontage

SINGLE STOREY

Crowne 24

Overall Sizes

Squares	24.35 sq
Overall size	226.28m²
House length	23.68m
House width	11.17m
Min. lot width	12.5m
Min. lot depth	30m

Garage	5.8m x 5.8m
Bed 1	3.8m x 3.7m
Bed 2	3.2m x 3.0m
Bed 3	3.2m x 3.0m
Bed 4	3.0m x 3.1m
Media	3.46m x 3.7m
Living	3.64m x 4.18m
Dining	2.5m x 4.18m
Outdoor Living	3.0m x 5.01m

SINGLE

12.5m+ Frontage

SINGLE STOREY

Solace 24



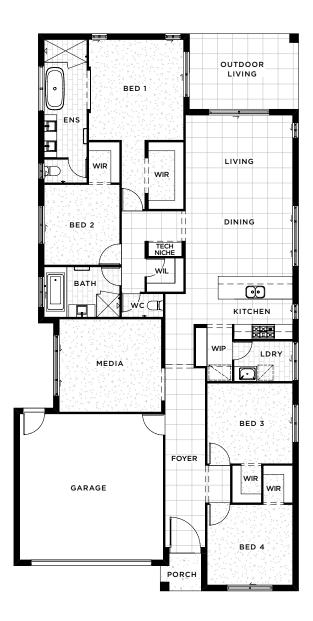
Overall Sizes

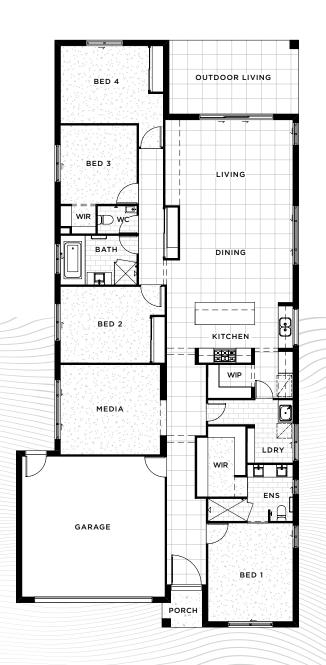
Squares	24.52 sq
Overall size	227.81m²
House length	22.1m
House width	11.3m
Min. lot width	12.5m
Min. lot depth	30m

Room Sizes

Garage	5.8m x 5.7m
Bed 1	4.0m x 3.7m
Bed 2	3.2m x 3.0m
Bed 3	3.2m x 3.4m
Bed 4	3.2m x 3.4m
Media	3.7m x 4.06m
Living	3.4m x 4.26m
Dining	3.0m x 4.26m
Outdoor Living	3.0m x 4.33m

The Solace 24 is your place to hideaway from everyday life, in a place that truly captivates your inner spirit. A house that will warm your heart that you will love to call home.





Every now and then, a floor plan comes along that simply ticks every box. Welcome to the Montage 26.

12.5m+ Frontage

SINGLE STOREY

Montage 26

□ 4 □ 2 □ 2 □ 2

Overall Sizes

Squares	25.41 sq
Overall size	240.74m²
House length	23.81m
House width	11.45m
Min. lot width	12.5m
Min. lot depth	30m

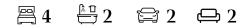
Garage	5.7m x 5.8m
Bed 1	4.0m x 3.45m
Bed 2	3.1m x 3.64m
Bed 3	3.2m x 3.1m
Bed 4	3.15m x 3.57m
Media	3.65m x 4.05m
Living	4.41m x 5.19m
Dining	3.0m x 4.59m
Outdoor Living	3.0m x 5.26m

2021 COLLECTION I

12.5m+ Frontage

SINGLE STOREY

Adelphi 28



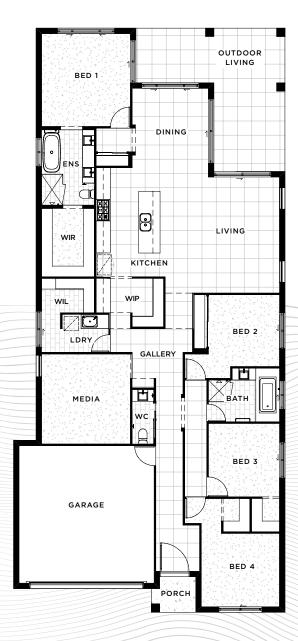
Overall Sizes

Squares	27.89 sq
Overall size	259.91m²
House length	24.65m
House width	11.45m
Min. lot width	12.5m
Min. lot depth	30m

Room Sizes

Garage	5.8m x 5.7m
Bed 1	3.92m x 3.75m
Bed 2	3.0m x 3.0m
Bed 3	3.1m x 3.0m
Bed 4	3.1m x 3.3m
Media	3.8m x 3.75m
Living	4.9m x 4.8m
Dining	3.74m x 3.0m
Outdoor Living	6.05m x 6.3m

Stop looking, the search is over. The Adelphi 28 is everybody's dream, guaranteed to please in every way.



12.5m+ Facade options



12.5m+ Facade options



























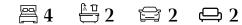
15m+ Frontage SINGLE STOREY

2021 COLLECTION PAGE

15m+ Frontage

SINGLE STOREY

Eli 22



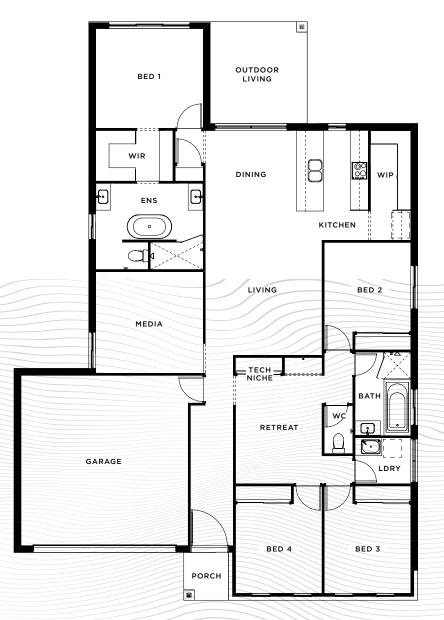
Overall Sizes

Squares	22.7 sq
Overall size	210.96m²
House length	19.37m
House width	13.51m
Min. lot width	15m
Min. lot depth	25m

Room Sizes

Garage	5.6m x 5.7m
Bed 1	3.34m x 3.6m
Bed 2	3.0m x 2.9m
Bed 3	3.0m x 2.9m
Bed 4	3.0m x 2.9m
Media	3.4m x 3.6m
Living	4.0m x 3.91m
Dining	3.58m x 3.91m
Outdoor Living	3.41m x 3.25m

Perfect for all family sizes, the Eli 22 is a generous home offering a multitude of living spaces in a well-designed and functional layout.



15m+ Frontage SINGLE STOREY





Overall Sizes

Squares	23.22 sq
Overall size	215.77m²
House length	18.95m
House width	13.8m
Min. lot width	15m
Min. lot depth	25m

Room Sizes

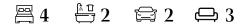
Garage	5.8m x 5.8m
Bed 1	3.3m x 3.57m
Bed 2	3.0m x 3.0m
Bed 3	3.0m x 3.0m
Bed 4	3.0m x 3.0m
Media	3.4m x 4.03m
Living	4.67m x 3.7m
Dining	3.0m x 3.7m
Outdoor Living	3.45m x 3.55m
Retreat	3.63m x 3.33m



Get lost in the Sheraton 23. A home with multiple living zones, you would think this home is much larger than it actually is.

15m+ Frontage SINGLE STOREY

Wynn 23



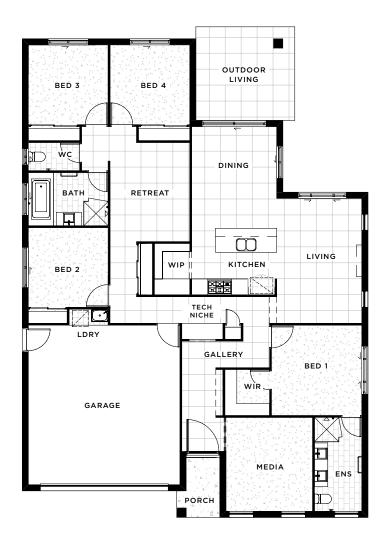
Overall Sizes

Squares	22.89 sq
Overall size	212.68m²
House length	18.45m
House width	13m
Min. lot width	15m
Min. lot depth	25m

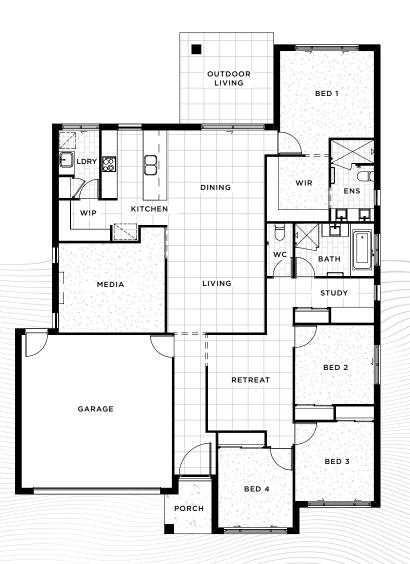
Room Sizes

Garage	6.0m x 5.7m
Bed 1	3.4m x 3.4m
Bed 2	3.0m x 3.0m
Bed 3	3.0m x 3.0m
Bed 4	3.0m x 3.0m
Media	3.53m x 3.3m
Living	4.7m x 3.2m
Dining	3.0m x 3.93m
Outdoor Living	3.52m x 3.72m
Retreat	3.73m x 3.0m

An intuitive design that delivers your requests without compromise.
The Wynn 23 has a family home at its heart and an entertainers home on its mind.



15m+ Frontage SINGLE STOREY



What more could you want when the Wyndham 24 has all home aspects covered. Space for everyone to enjoy as this home boasts both flowing indoor and outdoor spaces in addition to two extra living spaces.

Wyndham 24

□ 4 □ 2 □ 2 □ 3

Overall Sizes

Squares	23.22 sq
Overall size	215.77m²
House length	18.95m
House width	13.8m
Min. lot width	15m
Min. lot depth	25m

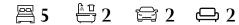
Garage	5.8m x 5.8m
Bed 1	3.3m x 3.57m
Bed 2	3.0m x 3.0m
Bed 3	3.0m x 3.0m
Bed 4	3.0m x 3.0m
Media	3.4m x 4.03m
Living	4.67m x 3.7m
Dining	3.0m x 3.7m
Outdoor Living	3.45m x 3.55m
Retreat	3.63m x 3.33m

2021 COLLECTION

15m+ Frontage

SINGLE STOREY

Beacon 25



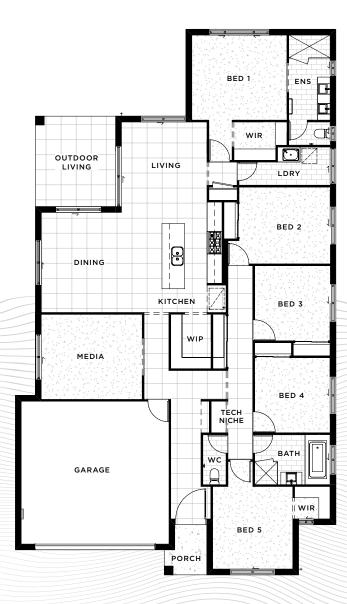
Overall Sizes

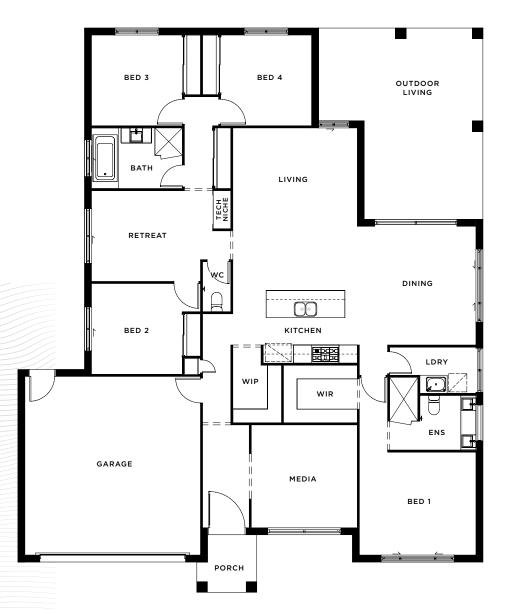
Squares	25.52 sq
Overall size	237.10m ²
House length	21.78m
House width	12.79m
Min. lot width	15m
Min. lot depth	30m

Room Sizes

Garage	5.7m x 5.9m
Bed 1	3.4m x 3.8m
Bed 2	3.07m x 3.64m
Bed 3	3.0m x 3.01m
Bed 4	3.0m x 3.01m
Bed 5	3.2m x 3.3m
Living	4.0m x 4.82m
Dining	3.61m x 3.42m
Outdoor Living	3.61m x 3.2m

Perfect for the growing family, the Beacon 25 nicely balances five bedrooms with multiple living zones.





Welcome to The Palms 26. Relax in your resort style home, centred around your chef's kitchen and living zones.

15m+ Frontage SINGLE STOREY

The Palms 26

Overall Sizes

Squares	26.39 sq
Overall size	245.25m²
House length	18.6m
House width	15.4m
Min. lot width	16.5m
Min. lot depth	25m

Garage	5.9m x 5.8m
Bed 1	3.4m x 3.85m
Bed 2	3.0m x 3.0m
Bed 3	3.0m x 3.0m
Bed 4	3.0m x 3.0m
Living	5.37m x 4.11m
Dining	3.92m x 3.92m
Media	3.4m x 3.5m
Retreat	3.0m x 4.0m
Outdoor Living	6.3m x 5.43m

15m+ Frontage

SINGLE STOREY

Beacon 29











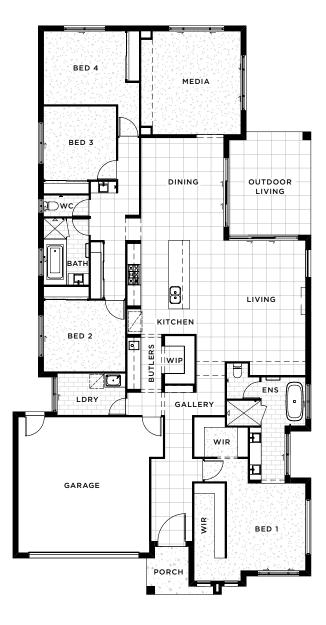
Squares	29.51 sq
Overall size	274.16m²
House length	24.72m
House width	12.95m
Min. lot width	15m
Min. lot depth	30m


Room Sizes

Garage	5.9m x 5.7m
Bed 1	3.8m x 3.43m
Bed 2	3.1m x 3.56m
Bed 3	3.2m x 3.16m
Bed 4	3.2m x 3.56m
Living	5.27m x 4.75m
Dining	4.46m x 3.6m
Outdoor Living	4.49m x 3.56m

The Beacon 29, perfect for the growing family or the grown family. Plenty of room and space for everyone to enjoy!







15m+ Facade options

















20m+ Frontage

SINGLE STOREY

2021 COLLECTION PAGE

20m+ Frontage

SINGLE STOREY

Jasper 19











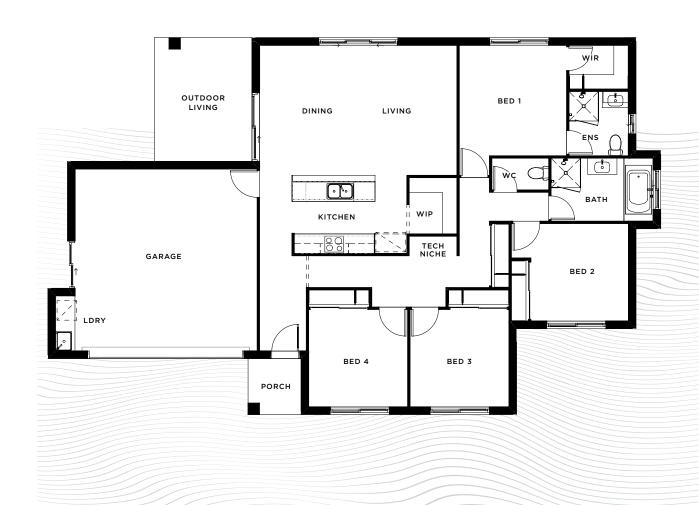


Squares	18.94 sq
Overall size	176.00m²
House length	12.48m
House width	19.73m
Min. lot width	22m
Min. lot depth	18m

Room Sizes

Garage	5.6m x 5.6m
Bed 1	3.4m x 3.3m
Bed 2	3.0m x 3.0m
Bed 3	3.0m x 3.04m
Bed 4	3.0m x 3.04m
Living	4.0m x 3.07m
Dining	4.0m x 3.0m
Outdoor Living	3.8m x 3.0m

The Jasper 19 is the perfect family home, to create lifelong memories. With a thoughtful liveable layout, why would you choose anything else?



Overall Sizes

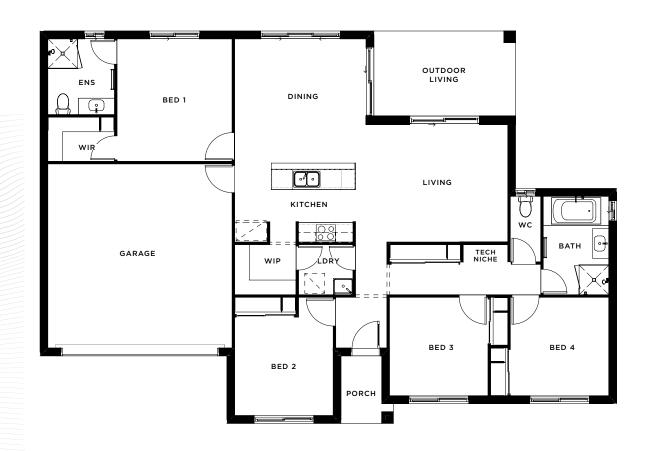
Squares	19.17 sq
Overall size	178.10m²
House length	12.81m
House width	18.4m
Min. lot width	22m
Min. lot depth	18m


Room Sizes

Garage	5.6m x 5.6m
Bed 1	3.7m x 3.4m
Bed 2	3.0m x 3.0m
Bed 3	3.0m x 3.0m
Bed 4	3.0m x 3.0m
Living	3.58m x 4.63m
Dining	3.78m x 4.0m
Outdoor Living	2.6m x 4.3m

E Cm v E Cm

The Lachlan 19 offers open plan indoor and outdoor living right in the heart of this home making it an entertainers delight.



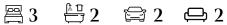


Dual Living

Dual Living

SINGLE STOREY

Luca 19











Overall Sizes

Squares	18.58 sq
Overall size	179.30m²
House length	23.4m
House width	8.75m
Min. lot width	10m
Min. lot depth	30m

Room Sizes

Main House

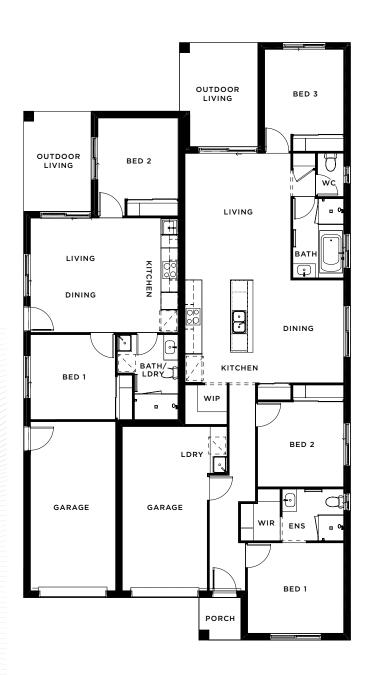
Garage	5.8m x 3.0m
Bed 1	3.0m x 3.2m
Bed 2	3.0m x 3.2m
Living	4.95m x 4.33m
Outdoor Living	2.54m x 5.58m

Unit

Garage	5.8m x 3.0m
Bed 1	2.8m x 3.0m
Living	2.74m x 3.8m
Outdoor Living	3.15m x 2.45m

Perfectly designed to suit narrow allotments, the Luca 19 provides the absolute best of modern living, bundled into a compact design.





A striking single storey design, with a contemporary main residence. Welcome to the Hayden 23!

Dual Living SINGLE STOREY

Hayden 23

≅ 5 ♣ 3 ♠ 3 ♠ 2

Overall Sizes

Squares	23.66 sq
Overall size	219.84m²
House length	21.1m
House width	11.5m
Min. lot width	14m
Min. lot depth	28m

Main House	
Garage	5.7m x 3.0m
Bed 1	3.2m x 3.4m
Bed 2	3.0m x 3.15m
Bed 3	3.0m x 2.8m
Living	4.4m x 3.7m
Dining	3.6m x 3.2m
Outdoor Living	3.7m x 2.8m

Jnit	
Garage	5.6m x 3.0m
Bed 1	2.86m x 2.83m
Bed 2	3.0m x 3.0m
_iving	4.04m x 3.21m
Dining	3.275 x 2.0m
Outdoor Living	3.9m x 2.9m

Dual Living

SINGLE STOREY

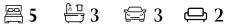
Campbell 25













Squares	24.75 sq
Overall size	230.00m²
House length	22.2m
House width	12m
Min. lot width	14m
Min. lot depth	28m

Room Sizes

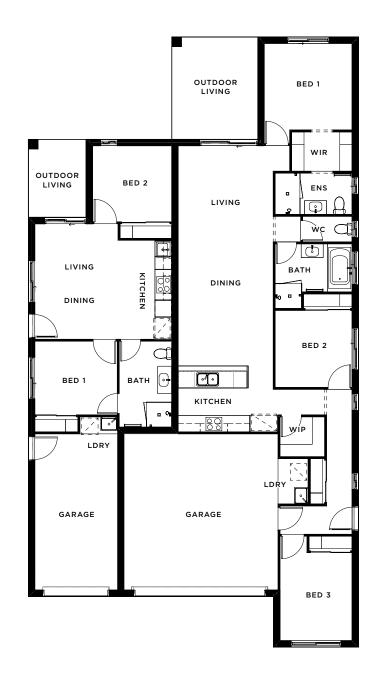
Main House	

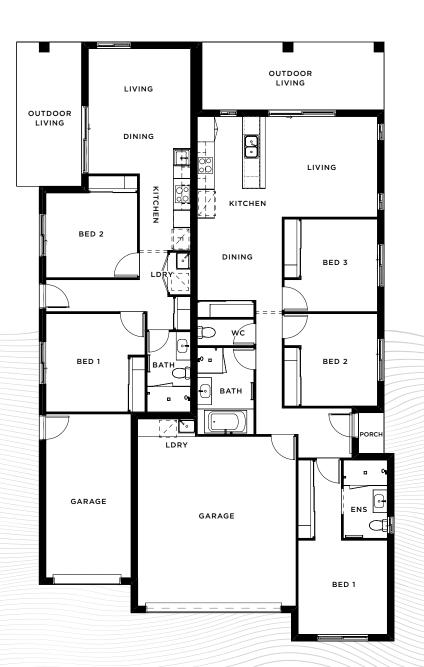
Garage	5.7m x 5.6n
Bed 1	3.2m x 3.2n
Bed 2	2.8m x 2.8n
Bed 3	3.3m x 2.6n
Living	5.0m x 3.4n
Dining	3.0m x 3.4n
Outdoor Living	3.7m x 3.1n

Unit

Onic	
Garage	5.7m x 3.0m
Bed 1	2.9m x 3.0m
Bed 2	2.7m x 2.9m
Living	4.4m x 4.0m
Outdoor Living	2.8m x 2.1m

Suited to the growing family, the Campbell 25 offers the ultimate Master bedroom suite with generous robe and ensuite.





The Jordan 27 is one our most popular and superior Dual Living designs.

Dual Living SINGLE STOREY

Jordan 27

≅ 5 ≅ 3 **≅** 3 **⇔** 2

Overall Sizes

Squares	26.69 sq
Overall size	248m²
House length	21.2m
House width	12.6m
Min. lot width	15m
Min. lot depth	28m

Main House	
Garage	6.0m x 5.6m
Bed 1	3.3m x 3.2m
Bed 2	3.25m x 2.7m
Bed 3	3.25m x 2.7m
Living	3.5m x 4.0m
Dining	2.9m x 3.0m
Outdoor Living	2.4m x 6.4m

Unit	
Garage	5.8m x 3.0m
Bed 1	3.4m x 3.5m
Bed 2	3.0m x 3.2m
Living	3.0m x 3.6m
Dining	2.0m x 3.6m
Outdoor Living	5.1m x 1.5m

designer home range



3 07 5529 0481

O Unit 17 / 9-15 Sinclair Street Arundel Qld 4214

☐ info@theultragroup.com.au

theultragroup.com.au

The Ultra Group Australia Pty Ltd

ABN 96 644 598 283



Hudson York Pty Ltd t/as Ultra Living Homes
ABN 35 612 982 019
QBCC Licence No. 15022819

ULTRA lifestyle HOMES

Brooklyn Square Pty Ltd t/as Ultra Lifestyle Homes ABN 78 640 802 008 QBCC Licence No. 15197458